

### GS10A thur GS10M

**CREATEK Microelectronics** 

1

Ю

### Surface Mount General Rectifier in DO-214AB/SMC

#### **Features**

- For surface mounted application
- Glass passivated junction chip
- Built-in strain relief, ideal for automated placement
- High forward surge current capability

#### **Mechanical Data**

- Case: JEDEC DO-214AB(SMC)molded plastic Lead free; RoHS compliant
- Molding Compound Flammability Rating: UL 94 V-0
- **Terminals:** High temperature soldering guaranteed: 260 °C/10 sec. at terminals

#### Maximum Ratings And Electrical Characteristics

Ratings at 25° C ambient temperature unless otherwise specified.

Single phase half-wave 60Hz, resistive or inductive load, for ca	pacitive load o	current d	erate by	20%.					
Parameter	Symbols	GS10A	GS10B	GS10D	GS10G	GS10J	GS10K	GS10M	Units
Maximum repetitive peak reverse voltage		50	100	200	400	600	800	1000	V
Maximum RMS voltage		35	70	140	280	420	560	700	V
Maximum DC blocking voltage	VDC	50	100	200	400	600	800	1000	V
Maximum average forward rectified current at TL=100C °	l(AV)	n 10.0			А				
Peak forward surge current 8.3ms single half sine-wave superimposed on rated load	IFSM				400.0				A
Maximum instantaneous forward voltage at 1.0A	VF	1.0			V				
Maximum DC reverse current Ta=25 C ° at rated DC blocking voltage Ta=100 C °	lĸ	10.0 100.0		μA					
Typical junction capacitance (NOTE 1)	CJ	150.0			pF				
Typical thermal resistance (NOTE 2)	Reja	10.0			°C/W				
Operating junction and storage temperature range	Тј,Тѕтс	sтс -55 to +150		°C					

Note: 1. Measured at 1MHz and applied reverse voltage of 4.0V D.C.

2. P.C.B. mounted with 0.375x0.3752" (9.5x9.5mm) copper pad areas

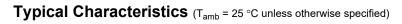


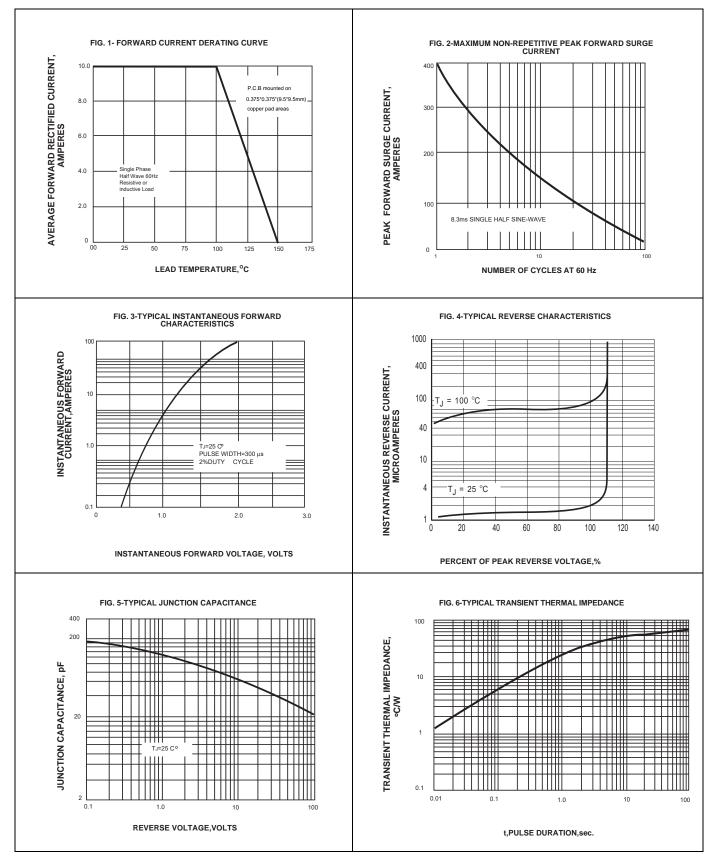
2

# <sup>∞</sup>**@**REATEK

## GS10A thur GS10M

#### **CREATEK Microelectronics**



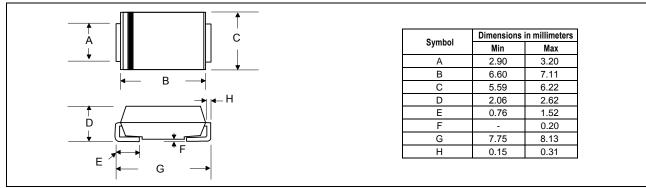




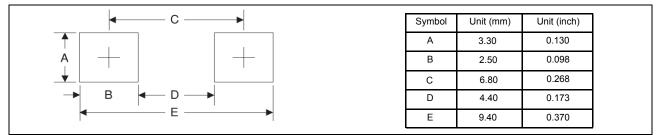
### **GS10A thur GS10M**

**CREATEK Microelectronics** 

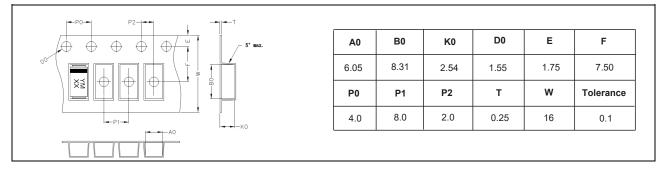
#### Package Dimensions



#### **PAD Dimensions**



#### **Packing Information**



#### **Ordering information**

Order code	Package	Packaging option	Base quantity	Packaging specification	
GS10A thur GS10M	DO-214AB/SMC	Tape and reel	3000pcs / reel	EIA STD RS-481	

#### **Revision history**

Date	Revision	Changes
23-May-2016	1.0	Initial release
21-Dec2019	2.0	Update

# <sup>∞</sup> **@ REATEK**

### **GS10A thur GS10M**

**CREATEK Microelectronics** 

#### **CAUTION / WARNING**

Information in this document is believed to be accurate and reliable. However, CREATEK does not give any representations or warranties, expressed or implied, as to the accuracy or completeness of such information and shall have no liability for the consequences of use of such information.

Users should independently evaluate the suitability of and test each product selected for their own applications, and CREATEK assumes no liability whatsoever relating to the choice, selection or use of the CREATEK products and services described herein.

CREATEK reserves the right to change or update, without notice, any information contained in this publication; to change, without notice, the design, construction, processing, or specification of any product; and to discontinue or limit production or distribution of any product.

Information in this document supersedes and replaces all information previously supplied.

Products are not designed, authorized or warranted to be suitable for use in medical, military, aircraft, space or life support equipment, nor in applications where failure or malfunction of an CREATEK product can reasonably be expected to result in personal injury, death or severe property or environmental damage. CREATEK accepts no liability for inclusion and/or use of CREATEK products in such equipment or applications and therefore such inclusion and/or use is at the customer's own risk.

This document as well as the item(s) described herein may be subject to export control regulations. Export might require a prior authorization from national authorities.

Resale of CREATEK products with provisions different from the statements and/or technical features set forth in this document shall immediately void any warranty granted by CREATEK for the CREATEK product or service described herein and shall not create or extend in any manner whatsoever, any liability of CREATEK.

CREATEK expressly disclaims all implied warranties regarding the information contained herein, including, but not limited to, any implied warranties of merchantability or fitness for a particular purpose. CREATEK only obligations are those in the CREATEK Standard Terms and Conditions of Sale and in no case will CREATEK be liable for any incidental, indirect, or consequential damages arising from the sale, resale, use, or misuse of its products.

Specifications are subject to change without notice © Copyright 2009,CREATEK Microelectronics CREATEK® is a registered trademark of CREATEK Microelectronics All rights reserved